# PTS 840 Series Microminiature SMT Side Actuated



#### Features/Benefits

- 3.5 x 3.55 mm footprint
- Front PIP leads option for strong shear resistance
- ESD pin option
- Reduced footprint

## Typical Applications

- Nomad devices
- Remote controls
- Personal health diagnostics
- Consumer electronics







## **Specifications**

FUNCTION: momentary action

CONTACT ARRANGEMENT: 1 make contact = SPST N.O.

TERMINALS: G and front PIP types for SMT TRAVEL: 0.2mm + 0.2mm / -0.1 mm

LIFE: 100,000 cycles

Туре	Operating	SMT	
without ground pin	Force (gf)	Leads	Pegs
PTS840 GM SMTR LFS	160 -40/+70	G leads	No
PTS840 GK SMTR LFS	220 -70/+80	G leads	No
PTS840 PM SMTR LFS	160 -40/+70	P leads	No
PTS840 PK SMTR LFS	220 -70/+80	P leads	No
PTS840 GMP SMTR LFS	160 -40/+70	G leads	Yes
PTS840 GKP SMTR LFS	220 -70/+80	G leads	Yes
with ground pin			
PTS840 ESDGM SMTR LFS	160 -40/+70	G leads	No
PTS840 ESDGK SMTR LFS	220 -70/+80	G leads	No
PTS840 ESDPM SMTR LFS	160 -40/+70	P leads	No
PTS840 ESDPK SMTR LFS	220 -70/+80	P leads	No
PTS840 ESDGMP SMTR LFS	160 -40/+70	G leads	Yes
PTS840 ESDGKP SMTR LFS	220 -70/+80	G leads	Yes

#### **Electrical**

#### **Environmental**

OPERATING TEMPERATURE: -40°C to 85°C

#### **Process**

SOLDERING: This component is suited to the following methods: Infrared Reflow Soldering in accordance with IEC61760-1

### **Packaging**

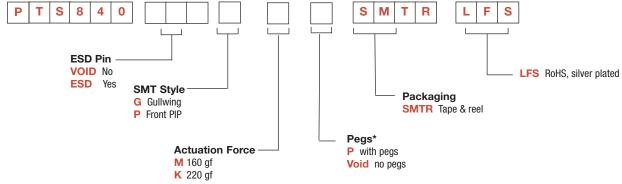
In reels of 3,500 pieces
Dimensions of reels according to EIA 481B
External diameter 330 mm

**NOTE**: Specifications listed above are for switches with standard options. For information on specific and custom switches, consult Customer Service Center.

### **How To Order**

Our easy build-a-switch concept allows you to mix and match options to create the switch you need. To order, select desired option from each category and place it in the appropriate box.

For any part number different from those listed above, please consult your local representative.



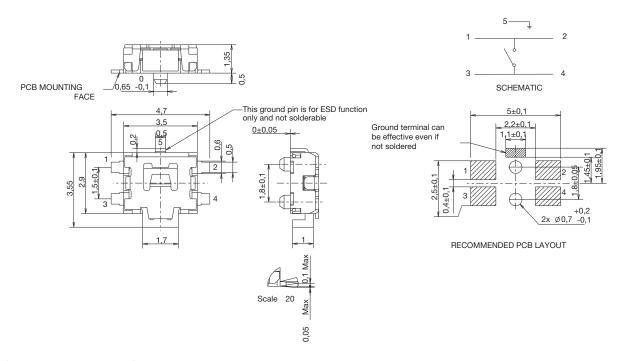
\* Peg option not valid for P SMT leads type

#### Design Recommendations

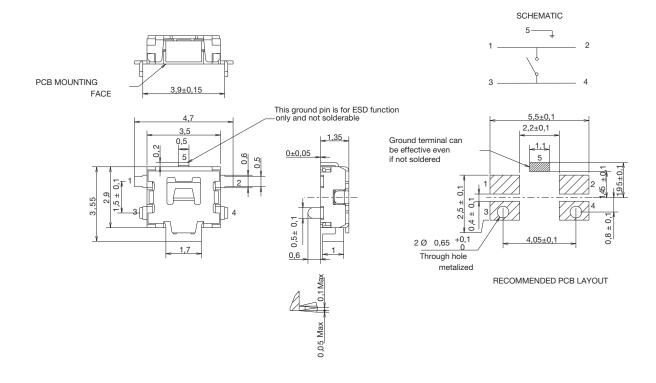
- "P" leads are recommended for applications where shear resistance is of importance
- When a precise alignment between application button and the switch is requested, version with pegs are the right choice to limit the possible floating of the switch during solderability.



## Standard G SMT Leads with ESD and Peg options



# P SMT Leads with ESD option





www.ck-components.com



# **TAPE & REEL**



В

