

Features/Benefits

- LED built in to toggle handle. Save panel space instead of having an separate indicator light.
- 6 LED color options to choose from. Easily determine if the switch is ON or Off from any distance.
- Electrical ratings up to 20 Amps. Suitable for high amp, industrial applications.
- 6.3 quick connect Terminals. Easy installation. No soldering required.

Typical Applications

- Telecommunications
- Instrumentation
- Medical equipment



Specifications

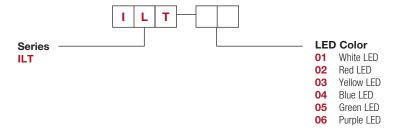
RATINGS: 20A 12 VDC

CONTACT RESISTANCE: 50 m Ω max.

INSULATION RESISTANCE: 500V DC 1000M Ω min. DIELECTRIC STRENGTH: 1 Minute 1500V AC OPERATING TEMPERATURE: -25°C to +85°C **ELECTRICAL LIFE:** 10,000 cycles

Build-A-Switch

To order, simply select desired option from each category and place in the appropriate box. For additional options not shown in catalog, consult Customer Service Center.

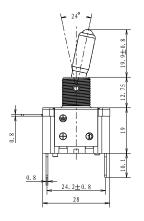





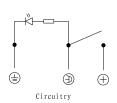
www.ckswitches.com

SWITCH FUNCTION

	SWITCH FUNCTION					
	POS. 1	POS. 2				
UL** MODEL NO.	KEYWAY 7	KEYWAY				
ILT01	ON	OFF				
ILT02	ON	OFF				
ILT03	ON	OFF				
ILT04	ON	OFF				
ILT05	ON	OFF				
ILT06	ON	OFF				









Selection Guide

Dice	Lens Type	Luminous	Viewing Angle		
		Min.	Тур	Max.	2 θ 1/2
White	Water Clear	10000		12000	20
Red	Red Diffused	200		500	30
Yellow	Yellow Diffused	200		500	20
Blue	Water Clear	3000		5000	20
Green	Green Diffused	8000		10000	30
Purple	Water Clear	3000		5000	20

Note: $1.1/2 \ \text{is the angle from optical centerline where the luminous intensity is } 1/2 \ \text{the optical centerline value.}$ $2. \ \text{the above luminous intensity measurement allowance tolerance } \pm 15\%$

Electrical / Optical Characteristics at Ta=25° C

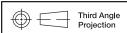
Parameter		White	Red	Yellow	Blue	Green	Purple
	Units						
Forward Voltage(VF)	V	2.8-3.6	2.0 Typ	2.0 Typ	2.8-3.6	3.0 Typ	2.8-3.6
Reverse Current(IR)	υA	10 Max.					
Dominate Wavelength(λd)	nm	460-465	620-625	585-590	460-465	520-525	460-465

Absolute Maximum Ratings at Ta=25 $^{\circ}$ C

Parameter		White	Red	Yellow	Blue	Green	Purple
raralleter	Units						
Power Dissipation(Pd)	mW	90	60	60	90	90	90
DC Forward Current(IF)	mΛ	20	20	20	20	20	20
Peak Forward Current [1](IFP)	mA	60	60	60	60	60	60
Reverse Voltage(VR)	V	5	5	5	5	5	5
Electrostatic Discharge (HBM) (ESD)	V	2000	2000	2000	2000	2000	2000
Operating Temperature(Topr)	° C	-40~+80					
Storage Temperature(Tstg)	° C	-40 [~] +100					

F-58

1. I/10 Dut cycle, 0. 1ms pulse width.
2. The above forward voltage measure ment allowance tolerance ± 0.1 V.



Dimensions are shown: Inches (mm) Specifications and dimensions subject to change

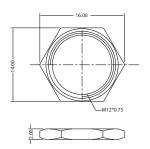


F elgoot

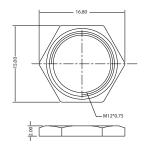




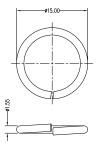
MOUNTING HARDWARE



PART NO. G01101325 14MM HEX NUT



PART NO. G01101326 15MM HEX NUT



Illuminated Toggle Switches

ILT Series

PART NO. G01101327 15MM WASHER

