ATP22 Series Anti-Vandal Sealed Pushbutton Switch

Features/Benefits

Momentary or Lock version

- IP67 sealed & IK10 (Stainless steel bushing)
- Capable of up to 3A resistive load
- 50,000 life cycle at full load
- Various colors of LED illuminate indicator
- Choices of pushbutton with symbol on spot, ring or power logo

Specifications

FUNCTION: Single pole and double poles CONTACT ARRANGEMENT: N.O. and N.C. MOUNTING TYPE: Threaded front panel mount TORQUE FOR THREADED BODY: 5-14 Nm

Mechanical

OPERATING LIFE: Momentary 1,000,000 cycles Self-lock 500,000 cycles

TOTAL TRAVEL: about 3.2 mm OPERATING FORCE: 1 pole $2.5 \pm 1N$ 2 pole $3.5 \pm 1N$

Electrical

CONTACT RATING: Ith 5A/250VAC 3A / 250VAC 3A / 250VAC 3A / 28VDC OPERATING LIFE: 50,000 make-and-break cycles at full load DIELECTRIC STRENGTH: 2,000 V RMS @ sea level INSULATION RESISTANCE: 1,000 M Ω min. @ 500 VDC INITIAL CONTACT RESISTANCE : 50 m Ω max @1A 12VDC

Typical Applications

- Control Panels including car park and traffic light
- Industrial Instruments
- Lifts / Escalator
- Communication equipment
 Alarm, safety and security systems



Materials

BUSHING: Stainless steel / Aluminum alloy BASE: PBT (UL 94-A0), PC (UL 94-V2) ACTUATOR: PC; Stainless steel / Aluminum alloy INTERNAL ASSEMBLY: POM / PA66 SPRING: Steel SEALING / O-ring: Silicone TERMINALS: Brass with silver or gold plated CONTACT: Copper, silver plated

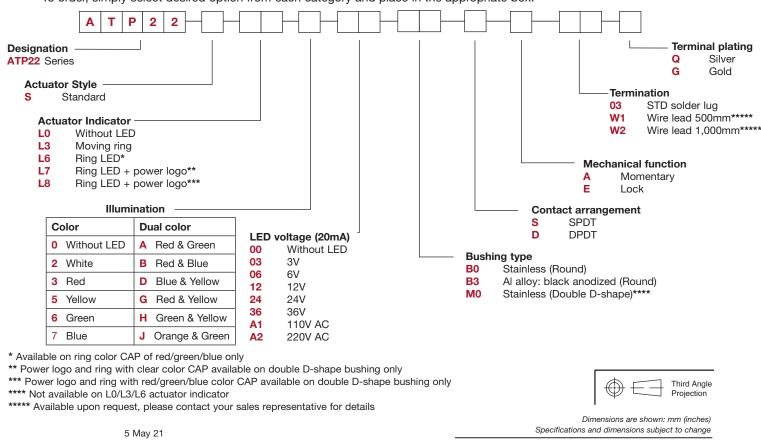
Operating Environment

OPERATING TEMPERATURE: -20°C to +55°C SEALING / PROTECTION: IP67 / IK10 (Stainless steel bushing)

NOTE: Specifications and materials listed above are for switches with standard options. For information on specific and custom switches, please contact Customer Service.

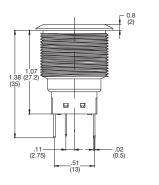
Build-A-Switch

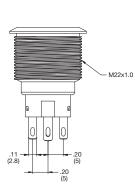
To order, simply select desired option from each category and place in the appropriate box.

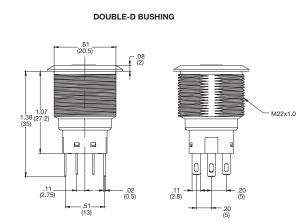


STANDARD VIEW

ROUND BUSHING

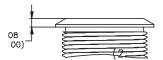






ACTUATOR STYLE

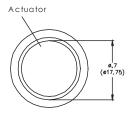




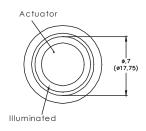
ACTUATOR INDICATOR



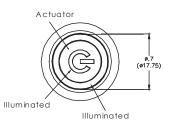
5 May 21



L3 & L6 RING LED



L7 & L8 POWER & RING

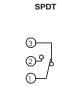




www.ckswitches.com

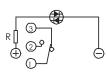
CIRCUIT

SPDT - SINGLE COLOR LED

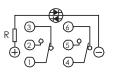


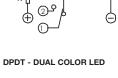
DPDT



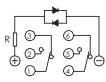


DPDT - SINGLE COLOR LED



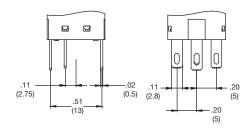


SPDT - DUAL COLOR LED

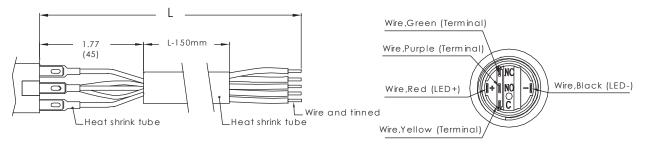


TERMINATION

03 SOLDERLUG



W1 OR W2 WIRE LEAD



HARDWARE

