



Agency Approvals

Agency	Agency File Number
c 'SL °us	E42363

Specifications

Contact Rating	B contact material: 0.4 VA max. @ 20 V AC or DC max. Q contact material: 1 amp @ 120 V AC or 28 V DC. See page 8 for additional ratings.		
Electrical Life	TP11, TP21 models: 60,000 make-and-break cycles at full load. TP12 models: 30,000 cycles.		
Contact Resistance	Below 20 mΩ15 typ. initial @ 2-4 V DC, 100 mA, for both silver and gold plated contacts.		
Insulation Resistance	$10^9~\Omega~15~\text{min}$.		
Dielectric Strength	ength 1000 Vrms min. @ sea level.		
Operating Temperature	−30°C to 85°C		
Solderability	Per MIL-STD-202F method 208D, or EIA RS-186E method 9 (1 hour steam aging).		

Notes:

Any models supplied with Q, B, P, S, R or G contact material are RoHS compliant. Specifications and materials listed above are for switches with standard options. For information on specific and custom switches, consult Customer Service Center.

Description

TP series of tiny pushbutton switches are used most often in telecommunications, networking and instrumentation applications. The TP switches are well-known for their subminiature size and ability to switch at 1 AMP. Snap-in front panel mounting is available, as are vertical and right angle terminations – and their epoxy terminal seal is compatible with bottom wash cleaning.

Features & Benefits

- Sealed against solder & cleaning processes
- Through-hole and surface mount models
- Snap-fitting actuator accepts standard caps
- Tape & reel packaging available
- RoHS compliant models available

Applications

- Telecommunications and networking equipment
- Computers and peripherals
- Instrumentation and controls

Materials

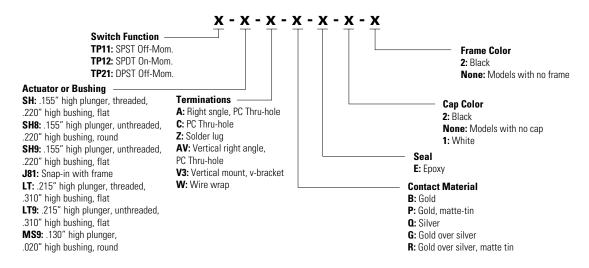
Case	Glass filled nylon 4/6 or 6/6, flame retardant, heat stabilized or diallyl phthalate (DAP), (UL 94V-0).			
Plunger	Thermoplastic polyester (UL 94V-0).			
Cap & Frame	Nylon, black standard			
Bushing	Brass, nickel plated.			
Housing	Stainless steel			
Switch Support	Brass, matte-tin plated.			
End Contacts	B contact material: Copper alloy, with gold plate over nickel plate. Q contact material: Coin silver, silver plated. See page 8 for additional contact materials.			
Center Contacts & All Terminals	B contact material: Copper alloy, with gold plate over nickel plate. Q contact material: Copper alloy, silver plated. See page 8 for additional contact materials.			
Terminal Seal	Epoxy. Refer to soldering and cleaning in Technical Data Chapter			
Hardware	Nut & Locking Ring: Brass nickel plated. Lockwasher: Steel, nickel plated.			





Ordering Number

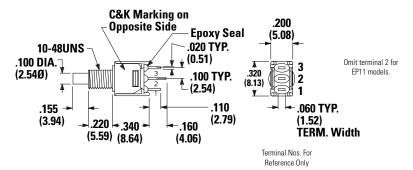
To order, simply select desired option from each category and place in the appropriate box. Available options are shown and described on pages 2-10. For additional options not shown in catalog, consult Customer Service Center. All models have epoxy terminal seal and are compatible with all "bottom-wash" PCB cleaning methods.



Switch Function SPDT

		Switch Function		Connected Terminals		
No. Poles	Model Number	POS. 1	POS. 2	POS. 1	POS. 2	Schematic
		C&K marking on opposite side				
SP	TP11	OFF	MOM.	OPEN	1-3	SPST 1
SP	TP12	ON	MOM.	2-1	2-3	SPDT NC 1 0 2 (COMM)

Dimensions inches (mm)



Part Number Shown: TP12SHZQE

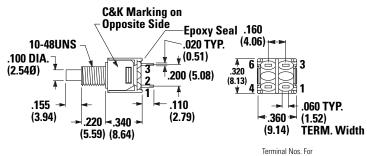




DPST

	Switch Function		Connected Terminals			
No. Poles	Mo. Poles	POS. 1	POS. 2	POS. 1	POS. 2	Schematic
		C&K marking on opposite side				
DP	TP21	OFF	MOM.	OPEN	1-3, 4-6	DPST

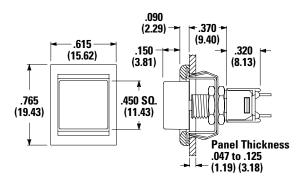
Dimensions inches (mm)



Note: Part Number Shown: TP21SHZQE

Actuator Snap-in Front Mount

J81 Snap-in with Frame Dimensions inches (mm)

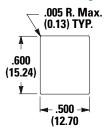


Option Code	Cap Color
2	Black
1	White

Reference Only

Option Code	Frame Color		
2	Black		
None	No Frame Color (J80 option)		

Panel Mounting



Notes:

Caps & Frames available separately, see page 8. Cap and Frame Finish: matte. Other colors available, consult Customer Service Center. Available with Z, C, or W terminations.



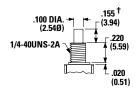


Bushing

SH 0.155" High Plunger 0.220" High Bushing, Threaded, Flat

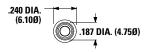
Dimensions inches (mm)

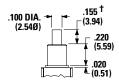




Notes: Standard with Z, C, W terminations. SH8 0.155" High Plunger 0.220" High Bushing, Unthreaded

Dimensions inches (mm)

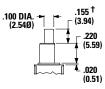




SH9 0.155" High Plunger 0.220" High Bushing, Unthreaded, Flat

Dimensions inches (mm)

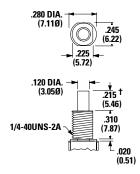




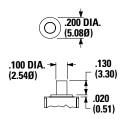
Notes:

Standard with A, AV, V3 terminations.
† Subtract .016 (0.41) for models with A, AV or V3 terminations.
Caps available for plunger options, see page 8.

LT 0.21517" High Plunger, 0.310" High Bushing, Threaded
LT9 0.21517" High Plunger, 0.310" High Bushing, Unthreaded
Dimensions inches (mm)



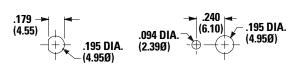
MS9 0.130" High Plunger Dimensions inches (mm)



Note: Not available with Z terminations.

Panel Mounting

10-48 Bushing Dimensions inches (mm)

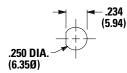


Without locking ring

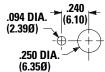
With standard locking ring

Dimensions inches (mm)

1/4 In. Bushing



Without locking ring



With standard locking ring

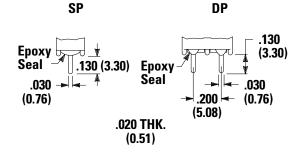
Notes:

One mounting nut, locking ring and lockwasher supplied standard with 10-48 threaded bushings (two nuts with 1/4-40 bushings). Optional mounting nut and locking ring styles and finishes available separately, see section "Technical Data and Additional Hardware".

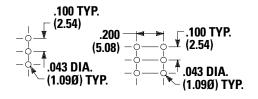


Terminations

C PCThru-hole Dimensions inches (mm)

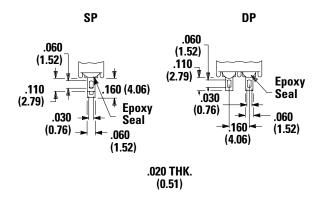


PC Mounting



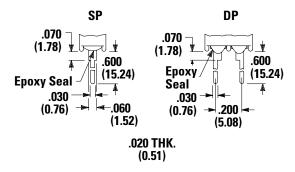
Omit center holes for TP11 models

Z Solder Lug Dimensions inches (mm)



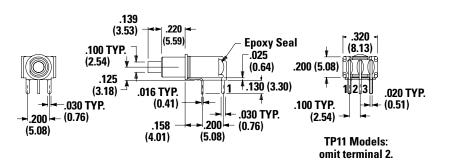
Note: Not available with MS9 bushing or P or R contact material


W Wire Wrap Dimensions inches (mm)



A Right Angle, PCThru-hole TP12SH9ABE SPDT

Dimensions inches (mm)



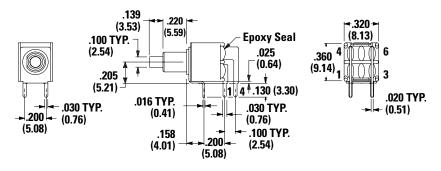




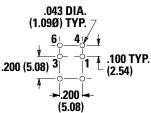


A Right Angle, PC Thru-hole **TP21SH9ABE DPST**

Dimensions inches (mm)

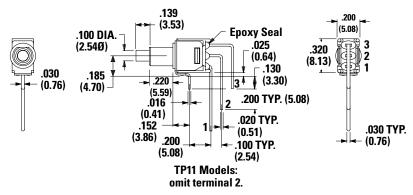


PC Mounting

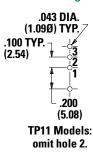


AV Vertical Right Angle, PC Thru-hole **TP12SH9AVBE SPDT**

Dimensions inches (mm)



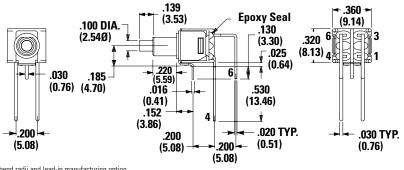
PC Mounting



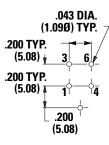
Terminal bend radii and lead-in manufacturing option.

AV Vertical Right Angle, PC Thru-hole **TP21SH9AVBE DPST**

Dimensions inches (mm)



PC Mounting

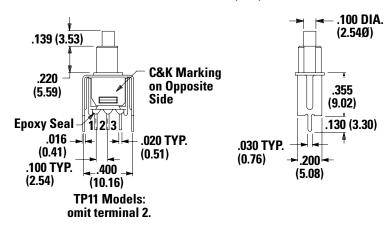


Note: Terminal bend radii and lead-in manufacturing option.

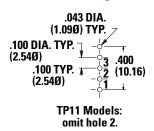


V3 Vertical Mount, V-Bracket TP12SH9V3BE SPDT

Dimensions inches (mm)

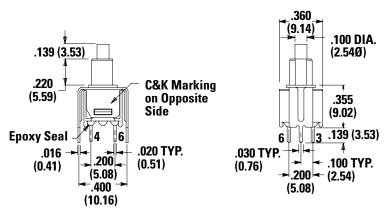


PC Mounting

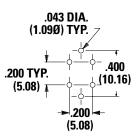


V3 Vertical Mount, V-Bracket TP21SH9V3BE DPST

Dimensions inches (mm)



PC Mounting





Contact Material

Option Code	Contact Material	Terminal Plating	Ratings		
В	Gold ¹	Gold ¹	Low Level/Dry Circuit	0.4 VA Max. @ 20 V AC or DC Max.	
Р	Gold	Matte-Tin ⁶	Low Levely Dry Circuit		
Q	Silver ^{4,5}	Silver⁵	Power	1 AMP @ 120 V AC or 28 V DC	
G	Gold over Silver ^{2,3}	Gold ³	Low Level/Dry Circuit or Power	0.4 VA Max @ 20 V AC or DC Max. or 28 V DC	
R Gold over 3	Gold Over Silver-	Matte-Tin ⁶			

Notes:

See Technical Data section of this catalog for RoHS compliant and compatible definitions and specifications.

- 1. Contacts & Terminals: Copper alloy, with gold plate over nickel plate.
 2. End Contacts: Coin silver, with gold plate over nickel plate.
 3. Center Contacts & All Terminals: Copper alloy, with gold plate over nickel plate.
- 4. End Contacts: Coin silver, silver plated.
- 5. Center Contact & All Terminals: Copper alloy, silver plated.
 6. Terminals: Copper alloy, with matte tin over nickel plate.

Any models supplied with P, R, Q, B or G contact material are RoHS compliant. All models with all options when ordered with R, G, or Q contact material. B contact material standard with A, AV, V3 & W terminations. Q contact material standard with C & Z terminations. P, R contact materials not available with Z terminations

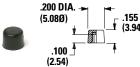
Seal E Epoxy Seal **Epoxy Seal**

Available Hardware



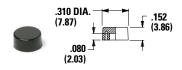
PART NO. 508101000 WHITE 508102000 BLACK Material: Nylon Finish: Gloss







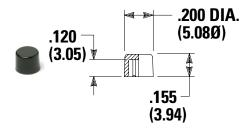




PART NO. 465801000 WHITE 465802000 BLACK Material: Nylon Finish: Gloss



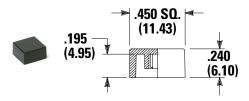
Cap, 0.120" DIA. Plungers



PART NO. 708901000 WHITE 708902000 BLACK **Material:** Nylon

Finish: Gloss

Cap, J81 option only



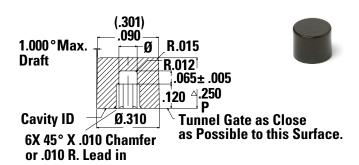
PART NO. 484601000 WHITE 484602000 BLACK

Material: Nylon Finish: Gloss PART NO.

798201000 WHITE 798202263 BLACK

Material: Nylon Finish: Matte

Cap, 0.120" DIA. Plungers



PART NO.

891D01000 WHITE 891D02000 BLACK **Material:** Nylon **Finish:** Gloss

Note: Additional nuts, locking rings and lockwashers available separately, see section "Technical Data and Additional Hardware". Other cap colors available, consult Customer Service Center.





Available Hardware

Frames snap into panel opening and are independent from switch mounting. Accurate positioning of the PC mounted switch relative to the panel opening is necessary to provide proper clearance between actuator and frame. Available in two basic styles and four panel thicknesses .047-.125 in. Material: Nylon. Finish: Matte.

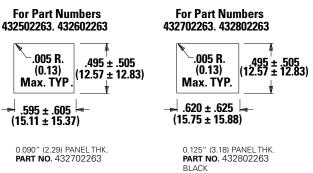
Dimensions



Typical Application

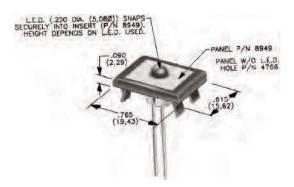


Panel Mounting



Above frames (part nos. 432XXXXXX) are also available with insert which accepts LED for indicator light assembly. Order insert separately from frame. Blank insert panel (without hole for LED) also available. LED not included.

Panel Inserts



Panel Insert with Hole for LED **Part No.** 894902000
Blank Panel Insert without Hole for LED **Part No.** 476602000 Black

Disclaimer Notice - Information furnished is believed to be accurate and reliable. However, users should independently evaluate the suitability of and test each product selected for their own applications. Littelfuse products are not designed for, and may not be used in, all applications. Read complete Disclaimer Notice at http://www.littelfuse.com/disclaimer-electronics.

