

Features/Benefits

- Process sealed, withstands soldering and cleaning
- Long life contact design
- Snap-fitting plunger available, accepts a variety of caps
- RoHS compliant models available

Typical Applications

- Instrumentation
- Telecommunications and networking equipment
- Computers and peripherals



Specifications

CONTACT RATING: Q contact material: 4 AMPS @ 125 V AC or 28 V DC. See page A-50 for additional ratings.

ELECTRICAL LIFE: 40,000 make-and-break cycles at full load.

CONTACT RESISTANCE: Below 20 mΩ typ. initial @

2-4 V DC, 100 mA, for both silver and gold plated contacts.

INSULATION RESISTANCE: $10^9\Omega$ min.

DIELECTRIC STRENGTH: 1000 Vrms min. @ sea level.

OPERATING TEMPERATURE: -30°C to 75°C.

CAP INSTALLATION FORCE: 10 lbs. max. permissible.

SOLDERABILITY: Per MIL-STD-202F method 208D, or

EIA RS-186E method 9 (1 hour steam aging).

NOTE: Any models supplied with P, Q, B or G contact material are RoHS compliant.

NOTE: Specifications and materials listed above are for switches with standard options. For information on specific and custom switches, consult Customer Service Center,

Materials

CASE & BUSHING: Glass filled nylon 6/6, flame retardant (UL 94V-0).

PLUNGER: Glass filled nylon or glass filled polyester (PBT) (UL 94V-0), with internal o-ring seal standard.

SWITCH SUPPORT: Brass or steel, matte-tin plated.

SWITCH SUPPORT RETAINER: Stainless steel.

END CONTACTS: Q contact material: Coin silver, silver plated. See A-50 for additional ratings.

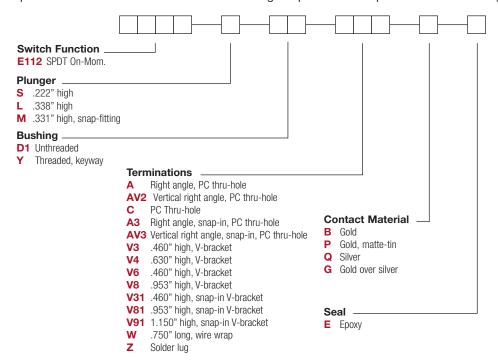
CENTER CONTACTS & ALL TERMINALS: Q contact material: Copper alloy, silver plated. See page A-50 for additional ratings.

TERMINAL SEAL: Epoxy.

HARDWARE: Nut & locking ring-Brass, nickel plated. Lockwasher-Steel, nickel plated.

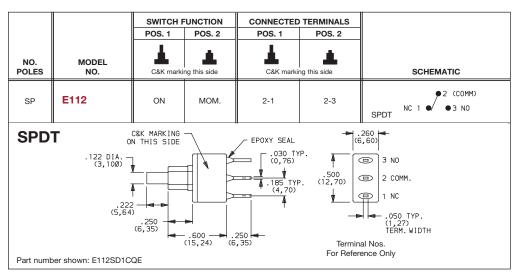
Build-A-Switch

To order, simply select desired option from each category and place in the appropriate box. Available options are shown and described on pages A-47 thru A-51. For additional options not shown in catalog, consult Customer Service Center. All models are process sealed to withstand machine soldering temperatures and pressure wash cleaning methods.





SWITCH FUNCTION

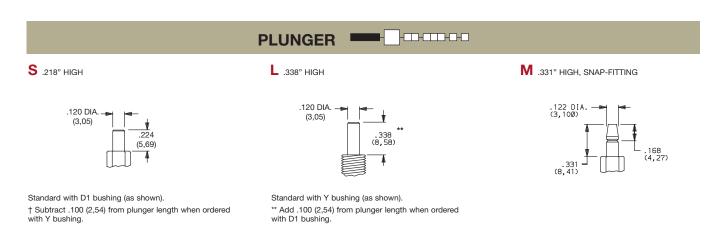


MOM. = Momentary

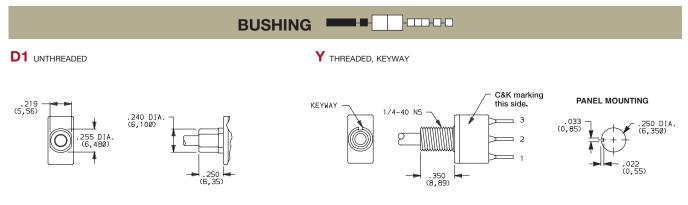
All models



with all options when ordered with G or Q contact material.



NOTE: Caps available for all plunger options, see pages A-50 and A-51.

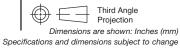


S plunger standard with D1 bushing.

L plunger standard with Y bushing. Available only with C, Z terminations. Hardware: One dress nut part number 299D01201, one hex nut and lockwasher supplied standard. Withstands 4 in./lbs. without distortion.



NOTE: Internal o-ring actuator seal standard for all bushing options.

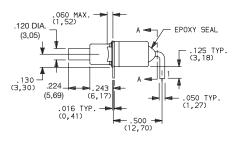


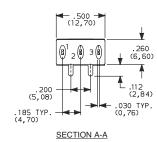
TERMINATIONS PC THRU-HOLE SOLDER LUG WIRE WRAP PC MOUNTING EPOXY SEAL EPOXY SEAL .073 DIA. (1,850) TYP .155 .250 (6,35) .189 .750 .030 THK. (19,05).030 THK. .050 SPDT **SPDT SPDT** Not available with P contact materials.





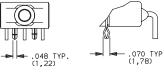


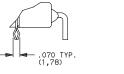


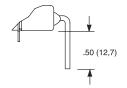


RIGHT ANGLE, SNAP-IN, PC THRU-HOLE

RIGHT ANGLE, EXTENDED, PC THRU-HOLE







.185 TYP. (4,70)

PC MOUNTING

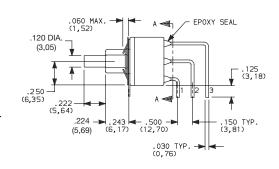
AV2 VERTICAL RIGHT ANGLE, PC THRU-HOLE, .150" PITCH

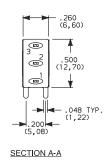
NOTE: Terminal bend radii and lead-in manufacturing option.



Available with D1 bushing only.







AV3 VERTICAL RIGHT ANGLE, SNAP-IN, PC THRU-HOLE,





PC MOUNTING .150 TYP. (3,81) $-\frac{1}{2}$ · (+) -.500 .073 DIA. (12,70) (1,850) TYP. 1.200 h (5,08)

Third Angle Projection

NOTE: Terminal bend radii and lead-in manufacturing option. Available with D1 bushing only.

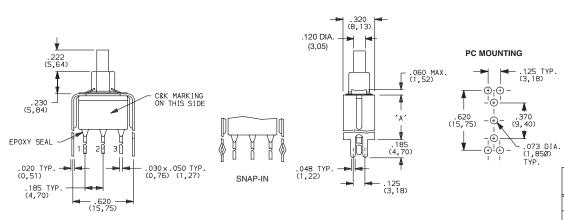


17 Mar 22

TERMINATIONS ---

V3, V4 VERTICAL MOUNT, V-BRACKET

VERTICAL MOUNT, V-BRACKET, SNAP-IN





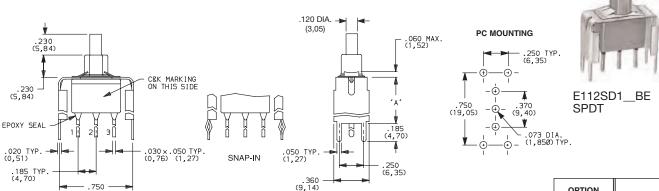
E112SD1__BE SPDT

OPTION CODE	DIM 'A'
V3, V31	.460 (11,68)
V 4	.630 (16,00)
V 91	1.150 (29,21)

NOTE: Available with D1 bushing only.

V6, V8 VERTICAL MOUNT, V-BRACKET

V81 VERTICAL MOUNT, V-BRACKET, SNAP-IN



OPTION CODE DIM 'A' V6 .460 (11,68) V8, V81 .953 (24,21)

NOTE: Available with D1 bushing only.

- .750 -(19,05)





CONTACT MATERIAL

OPTION CODE	CONTACT MATERIAL	TERMINAL PLATING	RATINGS	
В	GOLD ¹	GOLD ¹		
Р	GOLD '	MATTE-TIN 6	LOW LEVEL/DRY CIRCUIT	0.4 VA MAX. @ 20 V AC OR DC MAX.
Q	SILVER 4,5	SILVER 5	POWER	4 AMPS @ 125 V AC 0R 28 V DC.
G	GOLD OVER SILVER 2,3	GOLD ³	LOW LEVEL/DRY CIRCUIT OR POWER	0.4 VA MAX. @ 20 V AC OR DC MAX. OR 4 AMPS @ 125 V AC 0R 28 V DC.

^{*} Note: See Technical Data section of this catalog for RoHS compliant and compatible definitions and specifications.

- ¹ CONTACTS & TERMINALS: Copper alloy, with gold plate over nickel plate.
- $^{2}\ \mbox{END}$ CONTACTS: Coin silver, with gold plate over nickel plate.
- ³ CENTER CONTACTS & ALL TERMINALS: Coin silver, with gold plate over nickel plate.
- ⁴ END CONTACTS: Coin silver, silver plated.
- $^{\rm 5}$ CENTER CONTACTS & ALL TERMINALS: Copper alloy, silver plated.
- ⁶ TERMINALS: Copper alloy, with matte-tin over nickel plate.

NOTE: Any models supplied with P, Q, B or G contact material are RoHS compliant.

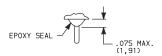
All models calls with all options when ordered with G or Q contact material. B contact material standard with all terminations except C, Z.

Q contact material standard with C, Z terminations.

P contact materials not available with Z terminations.



E EPOXY SEAL



AVAILABLE HARDWARE Cap Cap Cap .310 DIA. .375 DIA. .200 DIA. (7,87ø) (9,53ø) .138 (5,08ø) (3,05) .250 (6,35).250-- 120 155 (3,94) PART NO. PART NO. PART NO. 801801000 WHITE 708901000 WHITE 752701000 WHITE 801802000 BLACK 708902000 BLACK 752702000 BLACK 708903000 RED 752703000 RED 801803000 RED Material: Nylon Material: Nylon Material: Nylon Finish: Gloss Finish: Gloss Finish: Gloss

NOTE: Additional nuts, locking rings and lockwashers available separately, see section "Technical Data and Additional Hardware". Other cap colors available, consult Customer Service Center.





AVAILABLE HARDWARE



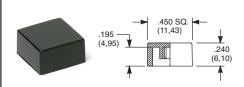


452D01000 WHITE 452D02000 BLACK 452D03000 RED

Material: Nylon Finish: Gloss



Cap



PART NO.

484601000 WHITE 484602000 BLACK 484603000

Material: Nylon Finish: Gloss

PART NO. 798201000

WHITE 798202263 BLACK **798203000** RED

Material: Nylon Finish: Matte

NOTE: Additional nuts, locking rings and lockwashers available separately, see section "Technical Data and Additional Hardware". Other cap colors available, consult Customer Service Center.

Frames snap into panel opening and are independent from switch mounting. Accurate positioning of the PC mounted switch relative to the panel opening is necessary to provide proper clearance between actuator and frame. Available in two basic styles and four panel thicknesses .047-.125 in. Material: Nylon. Finish: Matte.

Material: Nylon

Finish: Gloss

TYPICAL APPLICATION



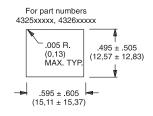



.125" (3,18) PANEL THK.

432702263

432802263 BLACK

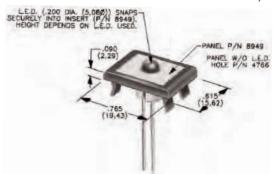
PANEL MOUNTING





Panel Inserts

Above frames (part nos. 432XXXXXX) are also available with insert which accepts LED for indicator light assembly. Order insert separately from frame. Blank insert panel (without hole for LED) also available. LED not included.



PANEL INSERT WITH HOLE FOR LED BLANK PANEL INSERT WITHOUT HOLE FOR LED

PART NO. 894902000 PART NO.

476602000

BLACK

Special colors, custom markings available, consult Customer Service Center.



